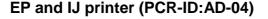
Product Environmental Aspects Declaration



No. AD-13-E254 Date of publication Feb./06/2013

(14.7)



RICOH imagine. change.

Aficio MP C3002G

Printing process: Electrophotographic Printing; 4-drum method

Toner: Dry, Dual Component

Copy/Print Speed: 30 pages/minute (BW & FC, Letter LEF)

Print size: Paper Tray: Up to 11" x 17"

Bypass: Up to 12" x 18", Envelopes (A3)

The warming load of the Use stage is based on the supposition

Custom Sizes: Width: 3.5" - 12", Length: 5.8" - 23.6"



Environment Contact: RICOH Company, Ltd. Corporate Communication Center email: envinfo@ricoh.co.jp



The photo shows the Aficio MP C3002G with the Paper Bank Unit (option) attached.

that the product prints 540,000 images for five years.

Consumption and discharge in a life cycle sum totals

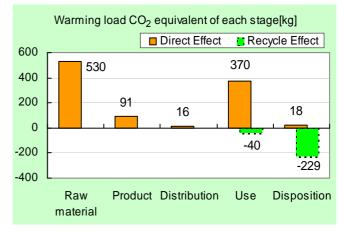
Global Warming (CO₂ 1.03
equivalent) / t (0.76)

Acidification (SO₂ 1.57
equivalent) / kg (1.26)

Energy resources (crude oil 20.0

※Figures in () indicated environmental impact including recycle effect *note3

equivalent) / GJ



Notes

- 1. Original LCA data is available on PEIDS: Product Environmental Information Declaration Sheet, and Product Data Sheet.
- 2. Unified rules and requirements for EcoLeaf LCA, for intended product category, are available as a PCR: Product Category Rule. Visit EcoLeaf website under JEMAI homepage at http://www.ecoleaf-jemai.jp/eng/ for details.
- 3. Recycle Effect illustrates an indirect influence to other products/services.
- 4. Basic Units used for calculations are based on Japan domestic data at this time, due to a lack of base data to establish localized Basic Unit for overseas locations adequately.
- 5. This declaration was produced using Product Category Rule intended for a product model sold in the Japanese market and using the qualitative and quantitative data collected in Japan.

[Supplemental environmental information]

- · Certified regulations: Energy Star Version 1.1
- •This product and its main components such as photoreceptor, toner, carrier are produced in our factories certified to ISO14001 management system standard.

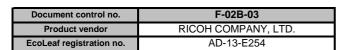
PCR review was conducted by: PCR Deliberation Committee, January 01, 2008, Name of reprentative: Youji Uchiyama, University of Tsukuba, Graduate School

Independent verification of the declaration and data, according to ISO14025 □internal ■external Third party verifier: Hiroo Sakazaki *

Programme operator: Japan Environmental Management Association for Industry, ecoleaf@jemai.or.jp

^{*} In the case of an business entity certified as an Ecoleaf-data collection system, the names of certification auditors are written.

Product Environmental Information Data Sheet (PEIDS)



Unit Function DB version Characterization Factor DB version

v2.1 v2.1



PCR name			е	EP an	EP and IJ printer				Aficio MP C3002G				
	Р	CR ID		AD-04		Product weight (kg)	117	Package (kg)	14	Weight total (kg)	131		
				Life Cycle Stage		Produ	ection						
In/O	ut items			Life Cycle Stage	Unit	Raw material	Product	Distribution	Use	Disposition	Recycle effect		
Enc	ray Con	oumnti	on		MJ	9.34E+03	1.71E+03	2.56E+02	8.64E+03	2.64E+01	-5.30E+03		
EIIE	rgy Cons	Sumpu	OH	_	Mcal	2.23E+03	4.08E+02	6.10E+01	2.06E+03	6.32E+00	-1.27E+03		
				Coal	kg	8.66E+01	1.15E+01	9.84E-01	3.58E+01	1.02E-01	-6.27E+01		
		1	Energy	Crude oil (for fuel)	kg	8.10E+01	1.30E+01	3.79E+00	7.41E+01	3.90E-01	-2.30E+01		
				LNG Uranium content of an ore	kg	1.59E+01	6.06E+00 7.78E-04	5.20E-01	1.92E+01 2.04E-03	5.56E-02	-2.24E+00		
		-		Crude oil (for material)	kg kg	1.46E-03 3.44E+01	0	6.45E-05 0	2.79E+01	6.88E-06 0	6.05E-05 -4.88E+01		
				Iron content of an ore	kg	7.12E+01	0	0	4.50E+00	0	-7.21E+01		
				Cu content of an ore	kg	9.72E-01	0	0	9.68E-03	0	-1.48E+00		
				Al content of an ore	kg	1.83E+00	0	0	5.77E-01	0	-2.26E+00		
	E +			Ni content of an ore	kg	3.97E-01	0	0	1.08E-01	0	-1.47E-03		
	Resource Consumption from the environment	tible		C content of an ore	kg	5.62E-01	0	0	1.48E-01	0	-2.68E-02		
	nsur	Exhaustible resources		Mn content of an ore	kg	4.41E-01	0	0	4.13E-02	0	-6.26E-02		
	env env	Exh		Pb content of an ore	kg	1.47E-01	0	0	1.27E-02	0	-1.20E-01		
	urce the		Material	Sn content of an ore	kg	0	0	0	0	0	0		
	Resc			Zn content of an ore	kg	1.06E+00	0	0	2.02E-01	0	-1.18E+00		
	L.			Au content of an ore	kg	0	0	0	0	0	0		
				Ag content of an ore	kg	0	0	0	0	0	0		
				Silica Sand Halite	kg kg	2.67E+00 2.28E+01	0	0	5.56E-02 1.37E+00	0 1.76E-03	-1.76E+00 -4.82E-01		
S S				Limestone	kg kg	1.55E+01	0	0	1.02E+00	1.62E-01	-1.25E+01		
alys				Natural soda ash	kg	1.77E-01	0	0	0.00E+00	0	-1.00E-01		
Inventory analyses				ratural ocas acri	kg	1.772 01	Ŭ	ŭ	0.002100	ŭ	1.002 01		
ntor		Renewa	able	Wood	kg	2.77E+01	0	0	1.68E+01	0	0.00E+00		
Inve		resourc	es	Water	kg	3.55E+04	8.91E+03	7.22E+02	3.51E+04	8.75E+01	-4.23E+03		
				CO ₂	kg	5.18E+02	9.02E+01	1.63E+01	3.64E+02	1.80E+01	-2.62E+02		
				SO _x	kg	3.40E-01	6.82E-02	1.65E-02	2.57E-01	9.89E-03	-1.61E-01		
		to Atmosphere		NO _x	kg	5.94E-01	5.54E-02	1.40E-01	4.35E-01	2.98E-02	-2.16E-01		
				N ₂ O	kg	4.13E-02	2.04E-03	2.40E-04	2.39E-02	3.23E-05	-2.86E-02		
				CH₄	kg	3.86E-03	2.08E-03	1.73E-04	5.45E-03	1.84E-05	2.05E-04		
				CO NMVOC	kg	8.00E-02	1.34E-02	5.52E-02	7.03E-02	7.61E-03	8.23E-03		
	Emission/Discharge to the environment			C _x H _v	kg	7.54E-03 2.06E-02	4.07E-03 3.83E-04	3.38E-04 2.76E-03	1.07E-02 1.11E-02	3.61E-05 2.70E-04	4.01E-04 -1.19E-02		
	isch onm			Dust	kg kg	7.20E-02	2.93E-03	1.11E-02	3.82E-02	1.92E-03	-4.46E-02		
	D/no enviir			BOD	kg	7.20L-02 -	2.93L-03	1.11L-02 -	3.02L-02 -	1.92L-03	-4.40L-02 -		
	issic the			COD	kg	-	-	-	-	-	-		
	E o	to Wate	r system	N total	kg	-	-	-	-	-	-		
				P total	kg	-	-	-	-	-	-		
				SS	kg	-	-	-	-	-	-		
				Unspecified Solid Waste	kg	4.45E+00	0	0	6.33E+00	9.82E+00	-6.49E-01		
		to Soil s	system	Slag	kg	2.47E+01	0	0	1.69E+00	0	-2.31E+01		
				Sludge	kg	3.92E+00	0	0	1.24E+00	0	-4.85E+00		
				Low level radio-active waste	kg	1.02E-03	5.43E-04	4.51E-05	1.42E-03	4.80E-06	4.24E-05		
	by Resource Consumpti on	Exhaus	tible	Energy resources (crude oil equivalent) Mineral resources (Iron ore	kg	1.68E+02	3.41E+01	5.58E+00	1.37E+02	5.78E-01	-6.55E+01		
#		resourc		equivalent)	kg	7.92E+02	0	0	1.50E+02	0	-5.51E+02		
ssmen	nment			Global Warming (CO ₂ equivalent)	kg	5.30E+02	9.08E+01	1.63E+01	3.70E+02	1.80E+01	-2.70E+02		
Impact assessment	sion/ enviror	to Atmo	sphere	Acidification (SO ₂ equivalent)	kg	7.55E-01	1.07E-01	1.15E-01	5.62E-01	3.07E-02	-3.13E-01		
Impac	Emiss to the			Ozone Depletion (CFC-11 equivalent)	kg	0	0	0	0	0	0		
	by charge t			Photochemical Oxidant	kg	4.09E-02	3.07E-03	5.80E-03	2.45E-02	9.17E-04	-2.29E-02		
		to Wate	r system	Eutrophication (Phosphate equivalent)	kg	0	0	0	0	0	0		

[Notes for readers: EcoLeaf common rules]

L. Stage related

A. "Production" stage is intended for two sub-stages listed below.

(1) "Raw material" production: consists of mining, transportation and raw material production.

(2) "Product" production: consists of the parts processing, assembly and installation.

B. "Distribution" stage is intended for transportation of produced product. Transportation of consumables and maintenance goods (e.g. replacement parts) for use of the product are included into "Use" stage.

C. "Use" stage is intended for use of the product (active mode, standby mode, etc.) and production, transportation to disposal/recycle of consumables/maintenance goods (e.g. replacement parts).

D. "Disposition/Recycle" stage is intended for environmental impacts by product disposition/recycle, and deduction by recycling (e.g. impact reduction of raw material production).

E. "Recycle Effect" illustrates an indirect environmental influences to other products/services by use of reclaimed materials/parts, and/or by supply of used products to other businesses for material reclaim/parts

Case 1: Use of reclaimed materials/parts: Sum of increase of environmental impact by collection activities of used materials/parts, and decrease by volume reduction of used materials/parts.

Case 2: Supply of used products to other businesses for material reclaim/parts reuse: Sum of increase of environmental impact by materials/parts reclaiming process, and decrease by volume reduction of new materials/parts production.

- II. Inventory analyses
 A. Data of mineral ore on "Exhaustible resources" are presented in weight of pure ingredients (e.g. iron, aluminum) in the ore.
 B. Data on energy resources are presented based on origin in calorific value. e.g. Data on uranium ore presents weight of uranium concentrate, which is available for use as an atomic fuel.
 C. Data of discharge to water system are in actual figure (not calculated using unit function in inventory analyses).

- III impact analyses
 Result of the "impact analyses" is found in converting results of inventory analyses into total amount of a reference material (e.g. CO₂ in case of "Global Warming").
 A. Impact "by resource consumption" represents magnitude of impacts to resource depletion.
 B. Impact "by emission/discharge to environment" represents magnitude of impacts to Atmosphere, Water and Soil system.

- IV Data entry format

 A. Exponential notation, after the decimal point to two, should be used.

 B. Indicate "O' instead exponential notation, if the result of calculation or estimation is considered as "zero" or negligible in comparison to related results.

 C. Indicate "-" if calculation nor estimation can not be done, in order to differentiate to indicate "zero".

 (BGD for material production are for production from mineral ore. Those data do not include reclaiming processes like recovery from scrap.)

[Notes for readers: Target product specific]

This declaration was produced using Product Category Rule intended for a product model sold in the Japanese market and using the qualitative and quantitative data collected in Japan.

Product data sheet

(Input data and parameters for LCA)

Document control no.	F-03-03
Product vendor	RICOH COMPANY, LTD.
EcoLEaf registration no.	AD-13-E254



PCR name	EP and IJ printer (PCR-ID : AD-04)	Product type	Aficio MP C3002G			3002G	
LCA/LCIA in units of:	1 product	Product weight (kg)	117	Package (kg)	14	Weight total (kg)	131

1. Product information (per unit): parts etc. by material and by process/assembly method

	Bre	eakdown of p	rimary materials		Math breakdown of parts, which	ch need to apply	Processing / Assembly Base U	Inits (Parts B, C)
	Material name	Weight (kg)	ght (kg) Material name		Process name	Weight (kg)	Process name	Weight (kg)
	SUS	2.50E+00	PCB	2.99E+00	Press molding: Iron (kg)	6.95E+01	Parts assembly (kg)	1.13E+02
	Alminum	1.73E+00	Steel	6.79E+01	Press molding: Nonferrous metal (kg)	3.85E+00		
oduct	Glass	1.22E+00	Wood	2.48E-01	Injection molding (kg)	3.72E+01		
	Rubber	1.05E+00			Glass molding (kg)	2.27E+00		
Δ.	Other metals	2.12E+00						
	Paper	1.29E+01						
	Thermoplastic	3.76E+01						
	Thermosetting	1.25E+00						
	Subtotal	6.03E+01	Subtotal	7.11E+01				
		Total		1.31E+02	Subtotal	1.13E+02	Subtotal	1.13E+02

Note

2. Production site information (per unit): Consumption and discharge/emission for production/processing/assembly within the site.

SO_x and NO_x should be indicated in SO₂, NO₂ equivalent.

Ę	Classification	Energy	Material	Energy	Material		
Consumption	Distribution	Electricity (kWh)	Clean water (kg)	Furnace urban gas (13A) (m ³)	Industrial water (kg)		
ons	Quantity	5.72E+01	1.23E+02	3.92E-01	7.82E+01		
Ö	Note						
	Classification	Water system					
Emission/ Discharge	Distribution	Sewage processing (kg)					
Emi	Quantity	2.01E+02					
	Note						

Note

3. Distribution stage information (per unit): means, distance, loading ratio, consumptions and emissions/discharges.

u	Means of transportation	Freight by rail (kg·km)	Freight by rail (kg·km)	Freight by rail (kg·km)	Freight by rail (kg·km)	Diesel truck: 20 ton (kg·km)			
tributi	Conditions	Mass(kg)	Distance (km)	Loading Ratio(%w)	Load(kg·km)	Mass(kg)	Distance (km)	Loading Ratio(%w)	Load(kg·km)
Dis	Quantity	1.32E+02	4.99E+03	1.00E+02	6.56E+05	1.32E+02	6.00E+02	5.49E+01	1.44E+05
	Note								

Note

4. Use stage (per unit): use condition (mode, term) including active mode, standby mode and maintenance.

4.1 Product and accessories subject to this analysis

	Classification	Energy	Energy	Material	Water system	Consumption	Consumption	Consumption	Consumption
	Distribution	Electricity (kWh)	Furnace urban gas (13A) (m ³)	Industrial water (kg)	Sewage processing (kg)	Electricity (kWh)	Gasoline (kg)	ABS (kg)	Aluminum plate (kg)
	Quantity	1.61E+02	3.92E-01	3.24E+01	3.24E+01	3.44E+02	2.20E+00	4.16E-01	5.45E-01
	Note								
	Classification	Consumption	Consumption	Consumption	Consumption	Consumption	Consumption	Consumption	Condition
	Distribution	Copper plate (kg)	PA66 (Polyamide 66) (kg)	PBT (kg)	Polycarbonate (kg)	Polycarbonate- ABS (70/30) (kg)	Low density polyethylene (kg)	PET (kg)	Diesel truck: 10 ton (kg·km)
	Quantity	3.21E-02	6.66E-05	2.34E-02	6.54E-03	1.20E+00	1.05E+00	2.10E+01	5.43E+03
	Note								
	Classification	Consumption	Consumption	Consumption	Consumption	Condition	Consumption	Consumption	Consumption
Product	Distribution	POM (polyacetal) (kg)	Polypropylene (kg)	Polystyrene (kg)	PVC (kg)	Freight by ship (kg·km)	Epoxy resin (EP) (kg)	Styrene-butadiene rubber (SBR) (kg)	Stainless steel plate (kg)
윤	Quantity	9.52E-02	3.68E-02	1.06E+01	7.91E-03	2.59E+05	3.80E-02	7.67E-01	6.85E-01
	Note								
	Classification	Consumption	Consumption	Condition	Consumption	Consumption	Consumption	Consumption	Condition
	Distribution	Corrugated cardboard (kg)	Zinc (kg)	Freight by rail (kg·km)	Expandable hard polyurethane (Hard) (kg)	Electroplated steel Plate (kg)	Expandable soft polyurethane (for automobile) (kg)	Cold-Rolled steel plate (kg)	Diesel truck: 20 ton (kg·km)
	Quantity	7.88E+00	1.62E-01	1.43E+05	7.53E-03	3.96E-01	3.22E-02	3.73E+00	2.78E+04
	Note								

Classification	Condition	Condition	Condition	Condition	Condition	Condition	
Distribution	Diesel truck: 10 ton (kg·km)	Freight by ship (kg·km)	Freight by rail (kg·km)	Diesel truck: 20 ton (kg·km)	Freight by rail (kg·km)	Diesel truck: 20 ton (kg·km)	
Quantity	1.66E+02	7.93E+03	4.39E+03	8.52E+02	9.50E+04	1.84E+04	
Note							

Note

4.2 Disposition/Recycle information on consumables and replacement parts

	Classification	Process	Process	Process	Process	Process	Process	Process	Process
les	Distribution	Incineration to landfill (as ash) (kg)	Landfill: Industrial waste (kg)	Diesel truck: 10 ton (kg·km)	Shredding (kg)	Sorting: Iron (by magnetic force) (kg)	Sorting: Nonferrous metal (by eddy current with wind force) (kg)	Sorting: Plastics (by relative density difference in water) (kg)	Recycle: to cold-rolled steel (kg)
Consumables	Quantity	7.88E+00	4.54E+00	2.39E+04	2.20E+01	2.20E+01	1.82E+01	1.75E+01	3.78E+00
l Ing	Note								
Š	Classification	Process	Process	Process	Deduction	Deduction	Deduction	Deduction	
	Distribution	Recycle: to Aluminum plate (kg)	Recycle: to copper plate (kg)	Recycle: to Thermoplastic pellet (kg)	Cold-Rolled steel plate (kg)	Aluminum plate (kg)	Copper plate (kg)	Polystyrene (kg)	
	Quantity	5.23E-01	1.86E-01	1.30E+01	3.78E+00	5.23E-01	1.86E-01	1.30E+01	
	Note								

Note

5. Disposition/Recycle stage information (per product): process method and scenarios

	Classification	Process	Process	Process	Process	Deduction	Process	Process	Process
	Distribution	Landfill: Industrial waste (kg)	Diesel truck: 10 ton (kg·km)	Shredding (kg)	Incineration to landfill (as ash) (kg)	High density polyethylene (kg)	Sorting: Iron (by magnetic force) (kg)	Sorting: Nonferrous metal (by eddy current with wind force) (kg)	Sorting: Plastics (by relative density difference in water) (kg)
	Quantity	7.84E+00	1.04E+05	1.17E+02	1.28E+01	8.84E-01	1.15E+02	4.94E+01	4.58E+01
	Note								
	Classification	Process	Process	Process	Process	Deduction	Deduction	Deduction	Deduction
Scenario	Distribution	Recycle: to Glass (kg)	Recycle: to cold-rolled steel (kg)	Recycle: to Aluminum plate (kg)	Recycle: to Thermoplastic pellet (kg)	Glass (kg)	Cold-Rolled steel plate (kg)	Aluminum plate (kg)	Polystyrene (kg)
	Quantity	1.22E+00	6.57E+01	1.61E+00	3.61E+01	1.20E+00	6.57E+01	1.61E+00	3.52E+01
	Note								
	Classification	Process	Deduction						
	Distribution	Recycle: to copper plate (kg)	Copper plate (kg)						
	Quantity	4.72E+00	4.72E+00						
	Note								

Note

6. Others

This declaration was produced using Product Category Rule intended for a product model sold in the Japanese market and using the qualitative and quantitative data collected in Japan.